
# iPad Air with M1 Chip (2024): Your Comprehensive User Manual

Prepare to elevate your mobile experience with the groundbreaking iPad Air with M1 Chip (2024). This remarkable device combines power, versatility, and portability to empower you to create, collaborate, and immerse yourself in a world of possibilities.

This comprehensive user manual is your ultimate guide to unlocking the full potential of your iPad Air with M1 Chip (2024). From getting started with setup and customization to mastering its advanced features and troubleshooting any issues you might encounter, we've got you covered.



iPad Air 5 with m1 chip 2024 user manual: A complete and instructive guide on how to setup your iPad Air 5th generation and Apple iPhone by Claudia Nice

★ ★ ★ ★ ★ 4.5 out of 5 Language : English File size : 1773 KB Text-to-Speech : Enabled Screen Reader : Supported Enhanced typesetting: Enabled Word Wise : Enabled Print length : 62 pages Lending : Enabled



**Getting Started** 

**Unboxing and Setup** 

1. Carefully remove your iPad Air from the packaging. 2. Insert the SIM card tray if you plan on using cellular connectivity. 3. Connect the iPad to a power outlet using the included USB-C cable and power adapter. 4. Follow the on-screen setup instructions to choose your language, connect to a Wi-Fi network, and create your Apple ID.

#### **Customizing Your iPad**

1. Personalize your Home screen by adding and rearranging apps and widgets. 2. Adjust the display settings to tailor the brightness, contrast, and color temperature. 3. Enable accessibility features such as VoiceOver, AssistiveTouch, and Closed Captions. 4. Set up your preferred email accounts, calendar, and contacts.

#### **Exploring Features**

#### **M1 Chip: Unmatched Performance**

The iPad Air with M1 Chip (2024) is powered by Apple's groundbreaking M1 chip, delivering exceptional speed and efficiency. With an 8-core CPU and 8-core GPU, it effortlessly handles demanding tasks, including photo and video editing, gaming, and multitasking.

#### **Liquid Retina Display: Immersive Visuals**

Feast your eyes on the stunning Liquid Retina display, featuring a 10.9-inch screen with a resolution of 2360 x 1640 pixels. Experience vibrant colors, deep blacks, and sharp details that bring movies, games, and creative content to life.

Touch ID and Face ID: Secure and Convenient

Unlock your iPad Air seamlessly with Touch ID or Face ID. Both biometric authentication methods provide secure and convenient access, allowing you to unlock your device and authorize purchases with just a touch or glance.

#### **Apple Pencil (2nd Generation) Support: Unleash Your Creativity**

Transform your iPad Air into a digital canvas or notebook with Apple Pencil (2nd Generation) support. Sketch, draw, and take notes with precision, making the most of the device's impressive display and M1 chip performance.

#### **USB-C Connectivity: Versatile and Fast**

The USB-C port on the iPad Air with M1 Chip (2024) offers fast data transfer speeds, charging, and display output. Connect external monitors, storage devices, and accessories seamlessly.

#### **Troubleshooting**

#### iPad Air Won't Turn On

1. Ensure that the battery is not completely drained. Charge the device for at least 30 minutes. 2. Check the power outlet and charging cable for any damage or loose connections. 3. Try restarting the iPad by holding the Power and Volume Up buttons simultaneously for 10 seconds.

#### **App Crashes or Freezes**

1. Close the problematic app and reopen it. 2. Update the app to its latest version from the App Store. 3. Restart the iPad to clear any temporary glitches. 4. If the issue persists, try uninstalling and reinstalling the app.


#### **Wi-Fi Connectivity Issues**

- 1. Verify if your Wi-Fi network is working and has a strong signal. 2. Restart your iPad and router. 3. Ensure that the iPad is within range of your router.
- 4. Reset the Wi-Fi settings on your iPad and reconnect to your network.

With its exceptional performance, stunning display, and versatile features, the iPad Air with M1 Chip (2024) is a game-changer in the world of tablets. By leveraging its advanced capabilities and customizing it to your preferences, you can unlock a seamless and immersive mobile experience.


This comprehensive user manual has provided you with a thorough understanding of your iPad Air's setup, features, and troubleshooting tips. Stay tuned for future updates as we continue to explore the latest advancements and features of this remarkable device.

Embark on an extraordinary journey with your iPad Air with M1 Chip (2024). Unleash your creativity, stay connected, and immerse yourself in a world of possibilities.




iPad Air 5 with m1 chip 2024 user manual: A complete and instructive guide on how to setup your iPad Air 5th generation and Apple iPhone by Claudia Nice

★ ★ ★ ★ 4.5 out of 5 : English Language File size : 1773 KB Text-to-Speech : Enabled Screen Reader : Supported Enhanced typesetting: Enabled Word Wise : Enabled Print length : 62 pages Lending : Enabled



## The Messenger of Allah: An Exposition of His Life for Curious Western Readers

The Prophet Muhammad, born in the 6th century in Mecca, Saudi Arabia, is the founder of Islam and the central figure of the religion....



### **Travel Enlightens: Four Brief Essays**

Essay 1: Travel as a Window to the World Travel has been a transformative experience throughout human history. It broadens our perspectives, exposes us to...