
The Ultimate Beginner's Guide to RV Camping: A Comprehensive Exploration of the Camper's Journey

RV camping, also known as recreational vehicle camping, is a popular and affordable way to travel and explore the great outdoors. Whether you're a seasoned camper or a complete novice, this guide will provide you with everything you need to know to get started with RV camping.



RV CAMPING FOR NOVICES: The Ultimate & Comprehensive Beginner's Guide to Knowing the Basic Tips, Tricks & Secrets of RV Camping Plans, Set up & Lifestyle Before Taking Your First Trip. by Fodor's Travel Guides

🛨 📩 🛨 🛨 4.6 c	Dι	ut of 5
Language	;	English
File size	;	506 KB
Text-to-Speech	;	Enabled
Screen Reader	:	Supported
Enhanced typesetting	:	Enabled
Word Wise	;	Enabled
Print length	;	19 pages
Lending	:	Enabled



Choosing the Right RV

The first step to RV camping is choosing the right RV. There are many different types of RVs available, so it's important to do your research and find one that fits your needs and budget.

Here are some of the most common types of RVs:

- Class A RVs are the largest and most luxurious type of RV. They're typically built on a bus chassis and offer all the amenities of home, including a full kitchen, bathroom, and sleeping quarters.
- Class B RVs are smaller and more compact than Class A RVs.
 They're typically built on a van chassis and offer a more basic level of amenities, such as a kitchenette, toilet, and sleeping area.
- Class C RVs are a cross between Class A and Class B RVs. They're typically built on a truck chassis and offer a combination of amenities, such as a kitchenette, bathroom, and sleeping area.

Once you've chosen an RV, you'll need to decide where you want to camp. There are many different campgrounds available, from private RV parks to national parks. It's important to choose a campground that offers the amenities you're looking for, such as hookups for water, electricity, and sewer.

Packing for Your RV Trip

Once you've chosen an RV and campground, it's time to start packing for your trip. Here are some of the essential items you'll need:

- Clothing: Pack for the weather conditions you'll be experiencing. Don't forget to pack layers, as temperatures can fluctuate. Also, pack comfortable shoes for walking and hiking.
- Food: You can either bring your own food or eat at restaurants along the way. If you're bringing your own food, be sure to pack nonperishable items that don't require refrigeration.

- Water: It's important to stay hydrated, especially when you're camping in hot weather. Be sure to bring plenty of water with you.
- Toiletries: Pack all of your essential toiletries, such as soap, shampoo, deodorant, and toothpaste.
- First-aid kit: A first-aid kit is essential for any camping trip. Be sure to include bandages, antiseptic wipes, and pain relievers.
- Tools: You may need a few basic tools for your RV, such as a hammer, screwdriver, and wrench.

Setting Up Your RV

Once you arrive at your campground, it's time to set up your RV. Here are some tips:

- Level your RV: It's important to level your RV so that it doesn't rock or sway. You can use leveling blocks or a leveling system to level your RV.
- Hook up your RV: Once your RV is level, you'll need to hook it up to the water, electricity, and sewer lines at your campsite.
- Slide out your slides: Most RVs have slides that extend the living space. Once you're hooked up, you can slide out the slides to create more space inside your RV.

Enjoying Your RV Trip

Now that you're all set up, it's time to enjoy your RV trip! Here are some tips for making the most of your experience:

- Explore your surroundings: Get out and explore the area around your campground. There may be hiking trails, lakes, or other attractions nearby.
- Make friends: RV camping is a great way to meet new people. Be sure to introduce yourself to your neighbors and make new friends.
- Relax and enjoy yourself: RV camping is a great way to relax and get away from the hustle and bustle of everyday life. Be sure to take some time to relax and enjoy your surroundings.


RV Camping Safety Tips

RV camping is a safe and enjoyable activity, but there are some safety tips you should keep in mind:

- Be aware of your surroundings: Always be aware of your surroundings and be on the lookout for potential hazards.
- Secure your RV: When you leave your RV, be sure to lock all the doors and windows and secure any loose items.
- Never leave children or pets unattended: Never leave children or pets unattended in your RV.
- Be aware of fire hazards: RV fires can be very dangerous. Be sure to keep all flammable materials away from heat sources.
- Have a fire extinguisher handy: Always keep a fire extinguisher handy in your RV.

RV camping is a great way to travel and explore the great outdoors. It's a fun and affordable way to spend time with family and friends. By following

these tips, you can make sure your RV camping trip is a safe and enjoyable experience.



RV CAMPING FOR NOVICES: The Ultimate & Comprehensive Beginner's Guide to Knowing the Basic Tips, Tricks & Secrets of RV Camping Plans, Set up & Lifestyle Before Taking Your First Trip. by Fodor's Travel Guides

🚖 🚖 🚖 🚖 🔺 4.6 out of 5				
Language	: English			
File size	: 506 KB			
Text-to-Speech	: Enabled			
Screen Reader	: Supported			
Enhanced typesetting	: Enabled			
Word Wise	: Enabled			
Print length	: 19 pages			
Lending	: Enabled			


🕈 DOWNLOAD E-BOOK

Muhammad: The Messenger of Allah - an exposition of his life for curious west...

ickgemstone.

The Messenger of Allah: An Exposition of His Life for Curious Western Readers

The Prophet Muhammad, born in the 6th century in Mecca, Saudi Arabia, is the founder of Islam and the central figure of the religion....



Travel Enlightens: Four Brief Essays

Essay 1: Travel as a Window to the World Travel has been a transformative experience throughout human history. It broadens our perspectives, exposes us to...

Four Brief Essays Harvey Kipper