
The Best of Acrylic Painting: A Comprehensive Guide to Materials, Techniques, and Inspiration

Acrylic painting is a versatile and rewarding medium that can be enjoyed by artists of all levels. Unlike oil paints, which take a long time to dry, acrylics dry quickly, making them ideal for quick sketches and studies. Acrylics are also less expensive than oil paints, making them a great option for beginners. Acrylics can be used to create a wide variety of effects, from realistic landscapes to abstract expressionism. In this comprehensive guide, we will explore the best of acrylic painting, including the different types of acrylic paints, brushes, and canvases, as well as a variety of techniques and tips to help you create beautiful and lasting works of art.



AcrylicWorks 4: Captivating Color (AcrylicWorks: The Best of Acrylic Painti) by Jamie Markle

★★★★ 4.4 out of 5

Language : English

File size : 56918 KB

Text-to-Speech : Enabled

Screen Reader : Supported

Enhanced typesetting : Enabled

Print length : 146 pages



The Different Types of Acrylic Paints

Acrylic paints are available in a wide variety of colors and finishes. The most common type of acrylic paint is water-based, but there are also

solvent-based and air-dry acrylics available. Water-based acrylics are the easiest to use and clean up, so they are a good choice for beginners. Solvent-based acrylics are more durable and water-resistant, but they can be more difficult to work with and clean up. Air-dry acrylics do not require any drying time, so they are ideal for quick sketches and studies.

In addition to the different types of acrylic paints, there are also a variety of different finishes available. The most common finish is a gloss finish, but there are also matte, satin, and semi-gloss finishes available. Gloss finishes are very shiny, while matte finishes are very flat. Satin and semi-gloss finishes fall somewhere in between. The finish you choose will depend on the desired effect you are trying to achieve.

The Different Types of Acrylic Brushes

There are a wide variety of acrylic brushes available, each with its own unique characteristics. The most common type of acrylic brush is a synthetic brush. Synthetic brushes are durable and easy to clean, and they can be used with a variety of different types of paint. Natural hair brushes are also available, and they are often preferred by artists who want a softer touch. However, natural hair brushes are more delicate than synthetic brushes, and they can be more difficult to clean.

The size and shape of the brush you choose will depend on the desired effect you are trying to achieve. Small brushes are good for detail work, while large brushes are good for covering large areas. Round brushes are good for creating lines and strokes, while flat brushes are good for creating washes and fills. Filbert brushes are a combination of round and flat brushes, and they can be used for a variety of different techniques.

The Different Types of Acrylic Canvases

Acrylic canvases are available in a variety of sizes and textures. The most common type of acrylic canvas is a stretched canvas. Stretched canvases are made of canvas that has been stretched over a wooden frame. Stretched canvases are durable and easy to work with, and they are a good choice for beginners. Canvas panels are another option, and they are made of canvas that has been glued to a wooden panel. Canvas panels are less durable than stretched canvases, but they are lighter and more portable. Canvas boards are similar to canvas panels, but they are made of canvas that has been glued to a cardboard backing. Canvas boards are the least durable type of acrylic canvas, but they are the most affordable.

The texture of the canvas you choose will depend on the desired effect you are trying to achieve. Smooth canvases are good for creating realistic paintings, while textured canvases are good for creating abstract paintings. Canvas with a medium texture is a good all-purpose canvas that can be used for a variety of different techniques.

Acrylic Painting Techniques

There are a variety of different acrylic painting techniques that can be used to create a variety of different effects. Some of the most common acrylic painting techniques include:

- Washes: A wash is a thin layer of paint that is applied to the canvas.
 Washes can be used to create a variety of effects, from subtle shading to bold colors.
- Glazes: A glaze is a thin layer of transparent paint that is applied over a dried layer of paint. Glazes can be used to create a variety of effects,

from subtle color changes to dramatic effects.

- Impasto: Impasto is a thick layer of paint that is applied to the canvas.
 Impasto can be used to create a variety of effects, from textured surfaces to three-dimensional effects.
- Drybrush: Drybrush is a technique in which a small amount of paint is applied to a dry brush and then lightly brushed over the canvas.
 Drybrush can be used to create a variety of effects, from subtle textures to highlights.
- Sponging: Sponging is a technique in which a sponge is used to apply paint to the canvas. Sponging can be used to create a variety of effects, from textured surfaces to blended colors.

Acrylic Painting Inspiration

If you are looking for inspiration for your acrylic paintings, there are a few things you can do. One is to look at the work of other artists. There are many great acrylic paintings available online and in galleries. Another way to find inspiration is to look at nature. The natural world is full of beautiful colors and textures that can be used to create stunning acrylic paintings. Finally, you can also find inspiration from your own life experiences. Your thoughts, feelings, and memories can all be used to create unique and personal acrylic paintings.

Acrylic painting is a versatile and rewarding medium that can be enjoyed by artists of all levels. In this comprehensive guide, we have explored the best of acrylic painting, including the different types of acrylic paints, brushes, and canvases, as well as a variety of techniques and tips to help you create beautiful and lasting works of art. We hope that this guide has inspired you to try acrylic painting for yourself. With a little practice, you can create

beautiful and unique acrylic paintings that will bring joy to you and others for years to come.




AcrylicWorks 4: Captivating Color (AcrylicWorks: The Best of Acrylic Painti) by Jamie Markle

★ ★ ★ ★ ★ 4.4 out of 5Language: EnglishFile size: 56918 KBText-to-Speech: EnabledScreen Reader: SupportedEnhanced typesetting: Enabled

Print length




: 146 pages



The Messenger of Allah: An Exposition of His Life for Curious Western Readers

The Prophet Muhammad, born in the 6th century in Mecca, Saudi Arabia, is the founder of Islam and the central figure of the religion....



Travel Enlightens: Four Brief Essays

Essay 1: Travel as a Window to the World Travel has been a transformative experience throughout human history. It broadens our perspectives, exposes us to...