
Conversational Arabic: A Quick and Easy Guide to Mastering Colloquial Arabic

Arabic is one of the most widely spoken languages in the world, with over 370 million native speakers. It is the official language of 26 countries, including Saudi Arabia, Egypt, Iraq, and Morocco. Additionally, Arabic is the liturgical language of Islam, the second-largest religion in the world.

Arabic is a beautiful and complex language, but it can be daunting for learners. The grammar is different from English, and the alphabet is completely different. However, conversational Arabic is much easier to learn than formal Arabic. Conversational Arabic is the Arabic that people use in everyday conversation. It is less formal than literary Arabic, and it uses simpler grammar and vocabulary.



Conversational Arabic Quick and Easy: The Most Innovative Technique to Master the Arabic Language, Modern Standard Arabic, MSA, Classical Arabic

by Yatir Nitzany

↑ ↑ ↑ ↑ 4 out of 5

Language : English

File size : 1492 KB

Text-to-Speech : Enabled

Enhanced typesetting: Enabled

Lending : Enabled

Screen Reader : Supported

Print length : 65 pages



In this guide, we will provide you with a quick and easy way to master conversational Arabic. We will cover all the basics, from pronunciation to grammar to vocabulary. By the end of this guide, you will be able to hold basic conversations in Arabic with confidence.

Pronunciation

The first step to learning conversational Arabic is to master the pronunciation. Arabic has 28 consonants and three vowels, which are pronounced in a different way than English vowels. For example, the Arabic letter "a" is pronounced like the "a" in "father", and the Arabic letter "u" is pronounced like the "u" in "boot".

There are also some unique sounds in Arabic that do not exist in English. For example, the Arabic letter "qaf" is pronounced like the "k" in "king" but with a slight guttural sound. The Arabic letter "ayn" is pronounced like the "a" in "cat" but with a throaty sound.

The best way to learn the pronunciation of Arabic is to listen to native speakers and imitate their sounds. There are also many online resources that can help you with pronunciation.

Grammar

Arabic grammar is different from English grammar, but it is not as complex as it may seem. The basic sentence structure in Arabic is subject-verb-object. For example, the sentence "The boy eats the apple" would be written as "الولد يأكل التفاحة" in Arabic.

Arabic verbs are conjugated according to person, number, and gender. For example, the verb "to eat" is conjugated as follows:

- انا آکل (leat)
- نت تأكل (you eat)
- (he eats) هو يأكل
- (we eat) نحن نأكل
- you (plural) eat)
- they eat) هم يأكلون

Arabic nouns are also declined according to case. There are three cases in Arabic: nominative, accusative, and genitive. The nominative case is used for the subject of a sentence, the accusative case is used for the object of a sentence, and the genitive case is used to show possession.

The good news is that you don't need to know all the details of Arabic grammar to be able to speak conversationally. You can get by with a basic understanding of the grammar, and you can learn more as you go.

Vocabulary

The key to learning any language is to build a strong vocabulary. The more words you know, the more you will be able to express yourself in that language.

There are many ways to build your Arabic vocabulary. One way is to use flashcards. Flashcards are a great way to learn new words and phrases, and you can review them regularly to keep them fresh in your mind.

Another way to build your vocabulary is to read Arabic texts. Reading

Arabic texts will expose you to new words and phrases, and it will also help

you to improve your reading comprehension.

Finally, you can also learn new words by watching Arabic movies and TV shows. Listening to native speakers will help you to learn the correct pronunciation of words, and it will also expose you to new vocabulary.

Conversation

The best way to learn conversational Arabic is to practice speaking with native speakers. If you don't have any Arabic-speaking friends or family, there are many online resources that can help you find language partners.


When you are practicing speaking Arabic, it is important to be patient and persistent. Don't be afraid to make mistakes, and don't give up if you don't understand something right away. The more you practice, the better you will become.

Here are some tips for practicing conversational Arabic:

- Find a language partner who is willing to help you learn. This could be a friend, family member, or coworker.
- Set aside a specific time each week to practice speaking Arabic.
 This will help you to stay on track and make progress.
- Choose topics that you are interested in talking about. This will make the conversation more enjoyable and engaging.
- Don't be afraid to make mistakes. Everyone makes mistakes when they are learning a new language.
- Be patient and persistent. Learning a new language takes time and effort.


Learning conversational Arabic is a rewarding experience. It opens up a world of communication with people from all over the world. If you are willing to put in the effort, you can master conversational Arabic in no time.

So what are you waiting for? Start learning conversational Arabic today!

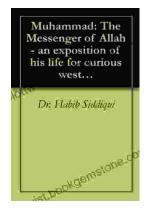


Conversational Arabic Quick and Easy: The Most Innovative Technique to Master the Arabic Language, Modern Standard Arabic, MSA, Classical Arabic

by Yatir Nitzany








The Messenger of Allah: An Exposition of His Life for Curious Western Readers

The Prophet Muhammad, born in the 6th century in Mecca, Saudi Arabia, is the founder of Islam and the central figure of the religion....



Travel Enlightens: Four Brief Essays

Essay 1: Travel as a Window to the World Travel has been a transformative experience throughout human history. It broadens our perspectives, exposes us to...